

NXT[®] Air Motor **Repair Kits**

406658C

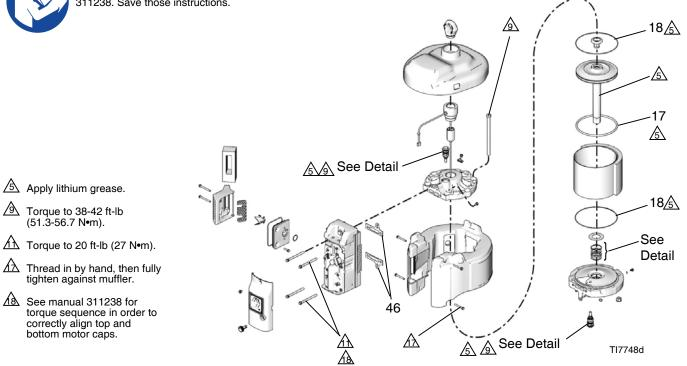
For NXT air motor repair.

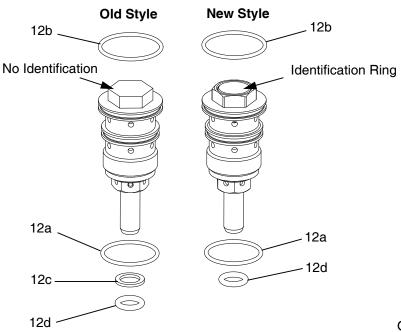
NXT100, Replacement Poppet NXT101, Poppet Seal Kit NXT200, for NXT Model 2200 Air Motors NXT300, for NXT Model 3400 Air Motors NXT600, for NXT Model 6500 Air Motors



Important Safety Instructions

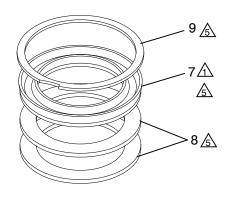
Read all warnings and instructions in manual 311238. Save those instructions.





Detail of Poppet NXT100 (12)

Detail of Packings



A Lips face up.

Apply lubricant.

Older NXT air motors had one leather seal (8) installed above the u-cup (7). Install new seals as shown above.

Do not use 12c on new style poppets.

Ref	Part	Description	NXT100 Qty.	NXT101 Qty.	NXT200 Qty.	NXT300 Qty.	NXT600 Qty.
7	161562	SEAL, u-cup, shaft	-	-	1	1	1
8	15H610	SEAL, backup; leather	-	-	2	2	2
9	16A026	RING, retaining, spiral; SST	-	-	1	1	1
12	NXT100	POPPET					
12a		O-RING, middle, poppet; -022	1	1	2	2	2
12b		O-RING, top, poppet; -024	1	1	2	2	2
12c		RING, backup (only on old poppets)	-	1	2	2	2
12d		O-RING, shaft, poppet; -110	1	1	2	2	2
17	123196	O-RING, piston, motor, 2200	-	-	1	-	-
	122434	O-RING, piston, motor, 3400	-	-	-	1	-
	122675	O-RING, piston, motor, 6500	-	-	-	-	1
18	15F448	O-RING, end cap, 6500	-	-	-	-	2
	15F449	O-RING, end cap, 2200, 3400	-	-	2	2	-

All written and visual data contained in this document reflects the latest product information available at the time of publication. Graco reserves the right to make changes at any time without notice.

Original instructions. This manual contains English. MM 406658

Graco Headquarters: Minneapolis

International Offices: Belgium, China, Japan, Korea

GRACO INC. AND SUBSIDIARIES • P.O. BOX 1441 • MINNEAPOLIS MN 55440-1441 • USA Copyright 2021, Graco Inc. All Graco manufacturing locations are registered to ISO 9001.

www.graco.com Revision C, January 2021